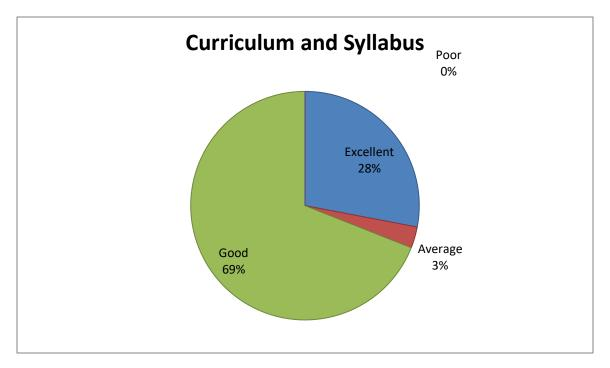
## Student feedback Analysis Report 2022-23

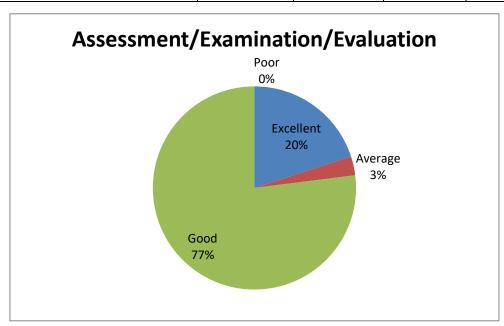
The IQAC of the institution designs and collects feedback from its stakeholders to monitor and evaluate its performance quality on teacher, curriculum and infrastructure. The feedbacks were collected from students, Teachers, Alumni, and Employers of the institution.

The feedback collected from students is analyzed through a departmental committee sent it to the Principal cum secretary of the Governing Body for the actions. In an attempt to get feedback regarding their respective programs, students of Banki College(Autonomous), Banki were approached to provide information regarding curriculum, skill development, Library facilities, Learning values, Library facilities, research opportunities with a structured questionnaire in online mode. The feedback provided is presented below:

Sl.No	Feedback on Parameters	Excellent%	Average%	Good%	Poor%
	related to Curricula/Syllabi				
1	Curriculum and Syllabus	28%	3%	69%	0%

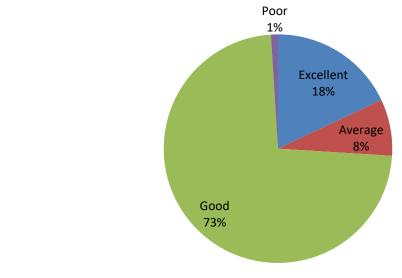


Sl.No	Feedback on Parameters	Excellent%	Average%	Good%	Poor%
	related to Curricula/Syllabi				
2	Assessment/Examination/	20%	3%	77%	0%
	Evaluation				

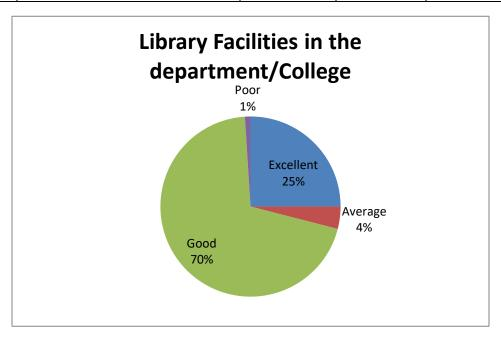


Sl.No	Feedback on Parameters	Excellent%	Average%	Good%	Poor%
	related to Curricula/Syllabi				
3	Common Infrastructure	18%	8%	73%	1%
	Facilities				

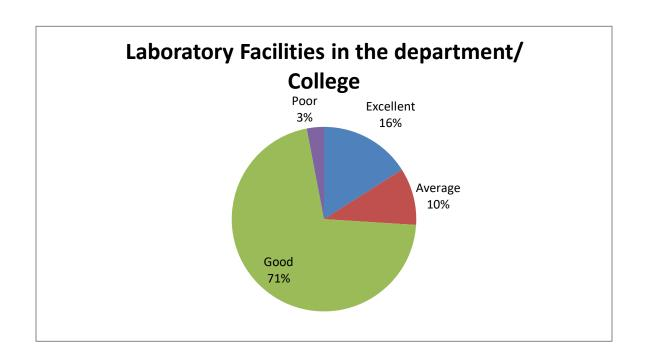




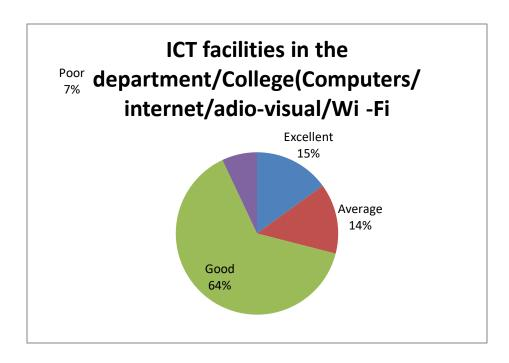
Sl.No	Feedback on Parameters	Excellent%	Average%	Good%	Poor%
	related to Curricula/Syllabi				
4	Library Facilities in the	25%	4%	70%	1%
	department/College				



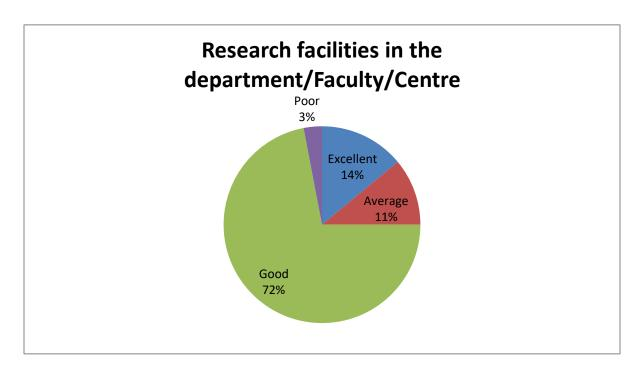
Sl.No	Feedback on Parameters	Excellent%	Average%	Good%	Poor%
	related to Curricula/Syllabi				
5	Laboratory Facilities in the	16%	10%	71%	3%
	department/ College				



Sl.No	Feedback on Parameters related	Excellent%	Average%	Good%	Poor%
	to Curricula/Syllabi				
6	ICT facilities in the	15%	14%	64%	7%
	department/College(Computers/				
	internet/audio-visual/Wi -Fi				



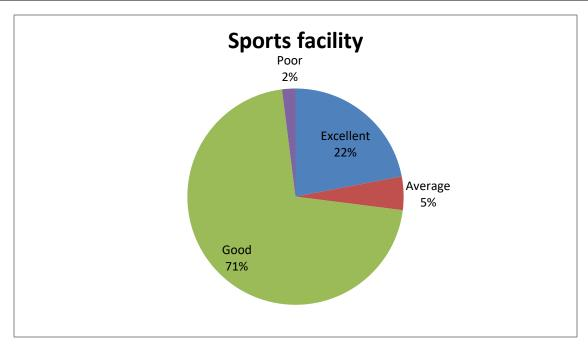
Sl.No	Feedback on Parameters	Excellent%	Average%	Good%	Poor%
	related to Curricula/Syllabi				
7	Research facilities in the	14%	11%	72%	3%
	department/Faculty/Centre				



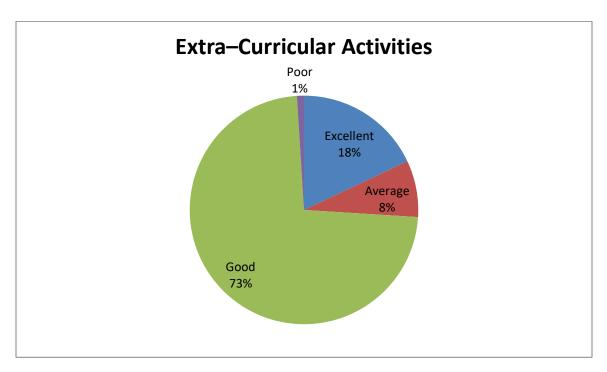
Sl.No	Feedback on Parameters	Excellent%	Average%	Good%	Poor%
	related to Curricula/Syllabi				
8	Hostel facility	17%	11%	70%	3%



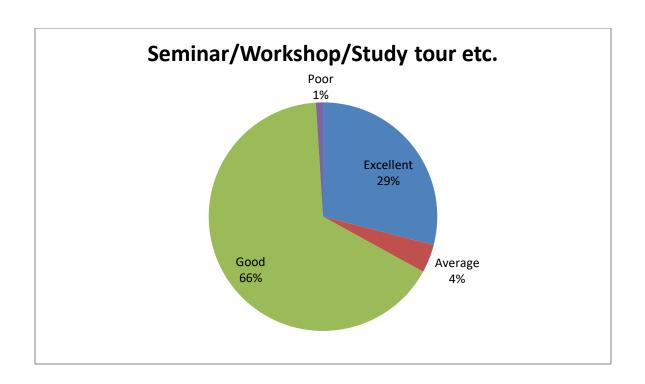
Sl.No	Feedback on Parameters	Excellent%	Average%	Good%	Poor%
	related to Curricula/Syllabi				
9	Sports facility	22%	05%	71%	2%



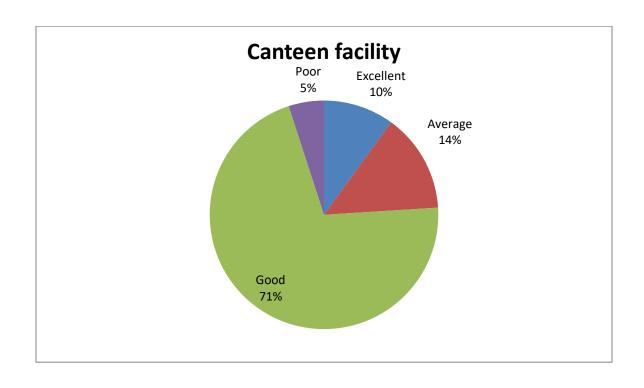
Sl.No	Feedback on Parameters	Excellent%	Average%	Good%	Poor%
	related to Curricula/Syllabi				
10	Extra-Curricular Activities	18%	08%	73%	1%



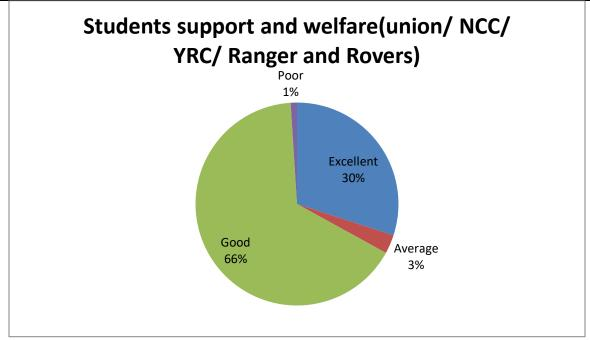
Sl.No	Feedback on Parameters	Excellent%	Average%	Good%	Poor%
	related to Curricula/Syllabi				
11	Seminar/Workshop/Study	29%	04%	66%	1%
	tour etc.				



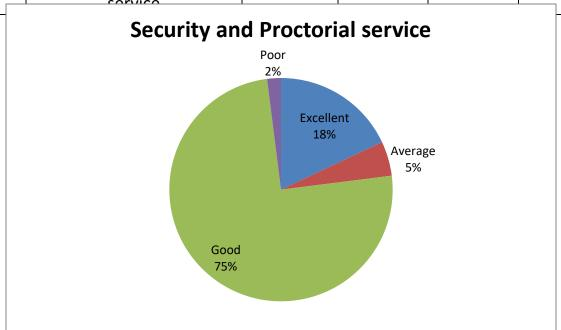
Sr.No	Feedback on Parameters	Excellent%	Average%	Good%	Poor%
	related to Curricula/Syllabi				
12	Canteen facility	10%	14%	71%	5%



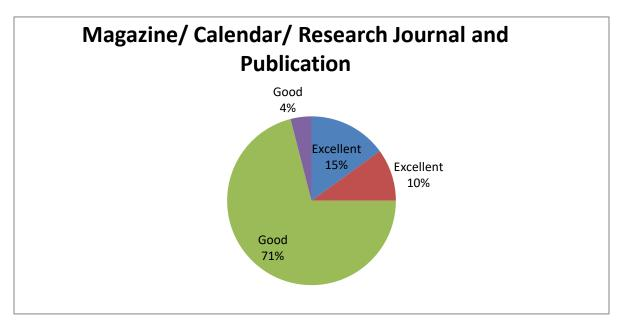
SrNo	Feedback on parameters	Excellent%	Average%	Good%	Poor%
	related to Curricula/				
	Syllabi				
13	Students support and	30%	3%	66%	1%
	welfare(union/ NCC/ YRC/				
	Ranger and Rovers)				



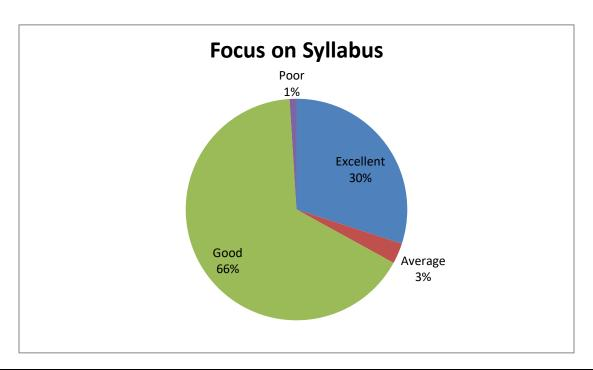
Sr	Feedback on parameters	Excellent%	Average%	Good%	Poor%
No	related to Curricula/				
	Syllabi				
14	Security and Proctorial	18%	5%	75%	2%
	corvico				



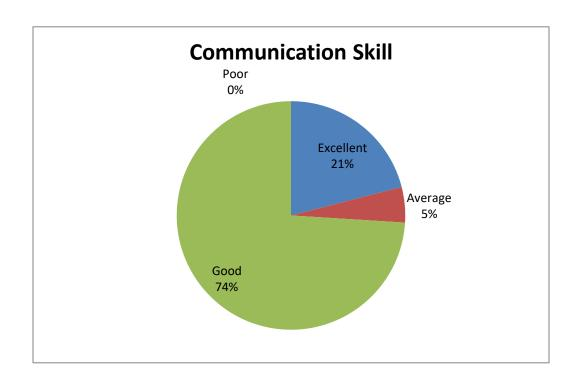
SI No	Feedback on parameters	Excellent%	Average%	Good%	Poor%
	related to Curricula/				
	Syllabi				
15	Magazine/ Calendar/	15%	10%	71%	4%
	Research journal and				
	publication				



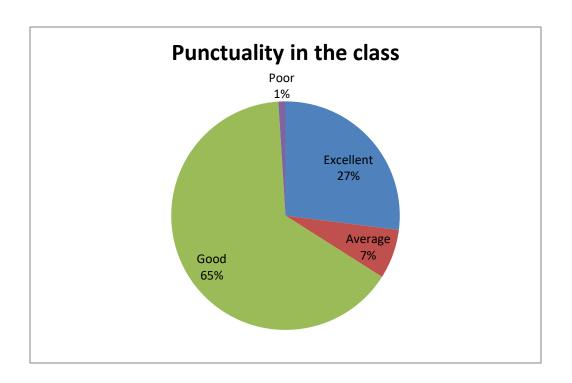
SI No	Feedback on parameters	Excellent%	Average%	Good%	Poor%
	related to Curricula/				
	Syllabi				
16	Focus on Syllabus	30%	3%	66%	1%



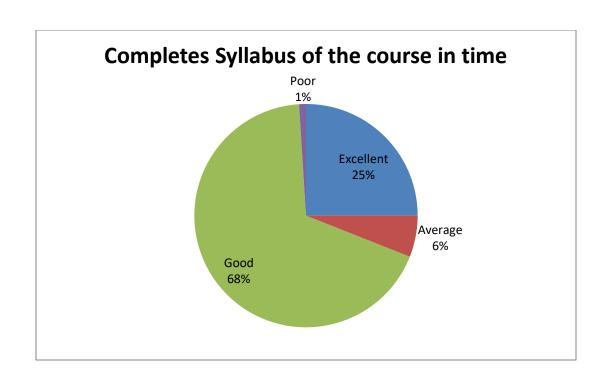
SI No	Feedback on parameters	Excellent%	Average%	Good%	Poor%
	related to Curricula/				
	Syllabi				
17	Communication Skill	21%	5%	74%	0%



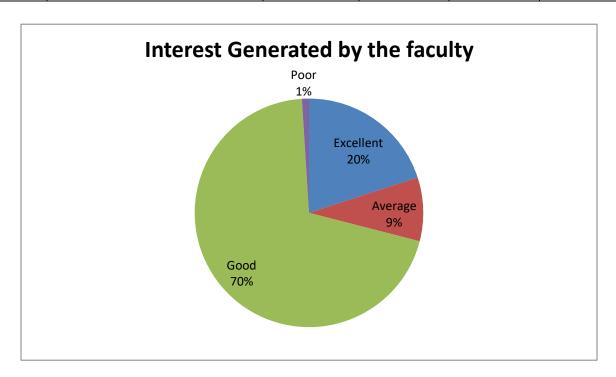
SI No	Feedback on parameters	Excellent%	Average%	Good%	Poor%
	related to Curricula/				
	Syllabi				
18	Punctuality in the class	27%	7%	65%	1%



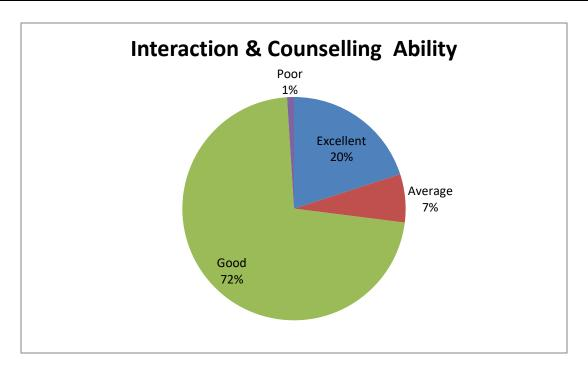
SI No	Feedback on parameters	Excellent%	Average%	Good%	Poor%
	related to Curricula/				
	Syllabi				
19	Completes Syllabus of the	25%	6%	68%	1%
	course in time				



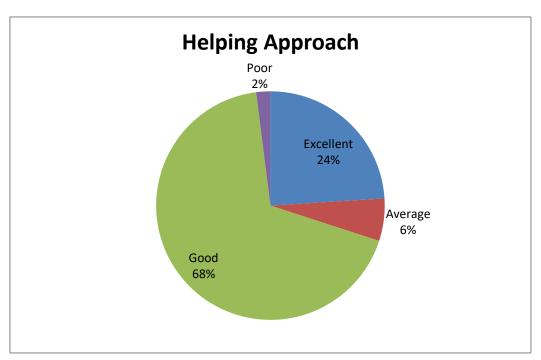
SI No	Feedback on parameters related to Curricula/	Excellent%	Average%	Good%	Poor%
20	Syllabi Interest generated by the faculty	20%	9%	70%	1%



SI No	Feedback on parameters	Excellent%	Average%	Good%	Poor%
	related to Curricula/				
	Syllabi				
21	Interaction & Counseling	20%	7%	72%	1%
	Ability				



Sr	Feedback on parameters	Excellent%	Average%	Good%	Poor%
No	related to Curricula/				
	Syllabi				
22	Helping Approach	24%	6%	68%	2%



Sr	Feedback on parameters	Excellent%	Average%	Good%	Poor%
No	related to Curricula/				
	Syllabi				
23	Overall rating	24%	6%	68%	2%

